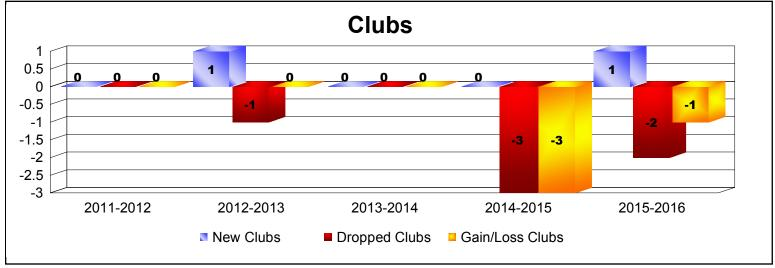
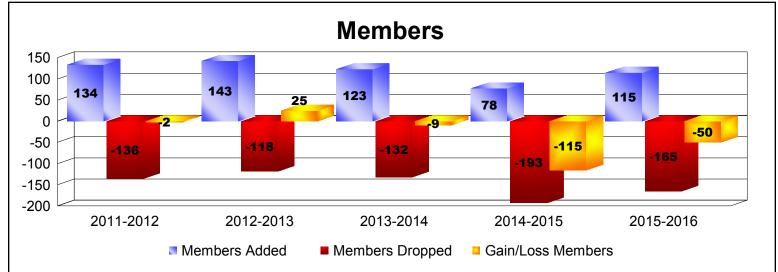
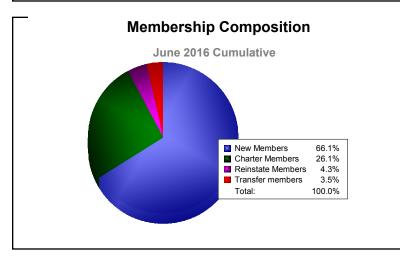
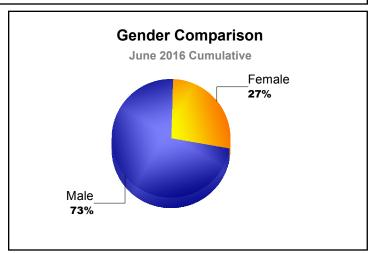
District 9 SE As of June 2016 Cumulative

Year	New Clubs	Dropped Clubs	Gain/ Loss Clubs	New Members	Charter Members	Reinstate Members	Transfer Members	Total Member Added	Total Members Dropped	Gain/ Loss Members
2011-2012	0	0	0	111	0	10	13	134	-136	-2
2012-2013	1	-1	0	112	23	1	7	143	-118	25
2013-2014	0	0	0	92	23	5	3	123	-132	-9
2014-2015	0	-3	-3	71	0	3	4	78	-193	-115
2015-2016	1	-2	-1	76	30	5	4	115	-165	-50
Average	0	-1	-1	92	15	5	6	119	-149	-30









MBR0065 Page 1 of 1 9/15/2016 10:44:22AM